
Garage Demolition Update 4-25-2024

Steve Shotwell, Project Manager
Note: The following slides were narrated during the presentation
to provide additional details for the Board.








Cutting
Steel
I-Beams















Steel Removal

Approximately a Dozen Loads of Steel













Today's
View
Museum
North
Façade



Today's
View
from the
East



Today's
View from
Beaubien
Street



Today's View of Wall **Abutting** the Railroad





Next Steps

- 1. City Inspection
- 2. Remove concrete and re-bar still in Piquette North Façade
- 3. Fabricate and install steel reinforcements for wall along railroad property
- 4. Install security fencing along east and west perimeters
- 5. Paint north façade of the museum (over the white paint to match museum north façade)
- 6. Paint block wall along railroad property

Incredible Thanks To:

Note that names are listed alphabetically -

- Mark Carpenter (onsite support)
- John Cole Albert Kahn Associates (engineering support)
- Tim Drakeford Direct Construction Services (our contractor)
- Steve Hinman Albert Kahn Associates (structural engineer)
- Will Lawson (daily photos & helper in many ways)
- Paul Loveridge (engineering support)
- Doug Nowak (masonry & logistics)
- Scott Zuchlewski (videographer)

